Position-dependent exact-exchange energy for slabs and semi-infinite jellium

C. M. Horowitz, ^{1,2} L. A. Constantin, ³ C. R. Proetto, ^{4,5,*} and J. M. Pitarke ^{6,7}

¹Donostia International Physics Center (DIPC), Donostia, E-20018 Basque Country, Spain

²Instituto de Investigaciones Fisicoquímicas Teóricas y Aplicadas, (INIFTA), CCT La Plata-CONICET, UNLP, Sucursal 4,

Casilla de Correo 16, 1900 La Plata, Argentina

³Department of Chemistry, University of California, Irvine, California 92697-2025, USA

⁴Institut für Theoretische Physik, Freie Universität Berlin, Arnimallee 14, D-14195 Berlin, Germany

⁵European Theoretical Spectroscopy Facility (ETSF)

⁶CIC nanoGUNE Consolider, Tolosa Hiribidea 76, Donostia, E-20018 Basque Country, Spain

⁷Materia Kondentsatuaren Fisika Saila and Centro Física Materiales CSIC-UPV/EHU, 644 Posta Kutxatila, Bilbo,

E-48080 Basque Country, Spain

(Received 23 February 2009; revised manuscript received 15 October 2009; published 1 December 2009)

The position-dependent exact-exchange energy per particle $\varepsilon_x(z)$ (defined as the interaction between a given electron at z and its exact-exchange hole) at metal surfaces is investigated, by using either jellium slabs or the semi-infinite (SI) jellium model. For jellium slabs, we prove analytically and numerically that in the vacuum region far away from the surface $\varepsilon_x^{\text{Slab}}(z\to\infty)\to -e^2/2z$, independent of the bulk electron density, which is exactly half the corresponding exact-exchange potential $V_x(z\to\infty)\to -e^2/z$ [Horowitz *et al.*, Phys. Rev. Lett. 97, 026802 (2006)] of density-functional theory, as occurs in the case of finite systems. The fitting of $\varepsilon_x^{\text{Slab}}(z)$ to a physically motivated imagelike expression is feasible but the resulting location of the image plane shows strong finite-size oscillations every time a slab discrete energy level becomes occupied. For a semi-infinite jellium, the asymptotic behavior of $\varepsilon_x^{\text{Sl}}(z)$ is somehow different. As in the case of jellium slabs $\varepsilon_x^{\text{Sl}}(z\to\infty)$ has an imagelike behavior of the form $\infty - e^2/z$ but now with a density-dependent coefficient that, in general, differs from the slab-universal coefficient 1/2. Our numerical estimates for this coefficient agree with two previous analytical estimates for the same. For an arbitrary finite thickness of a jellium slab, we find that the asymptotic limits of $\varepsilon_x^{\text{Slab}}(z)$ and $\varepsilon_x^{\text{Sl}}(z)$ only coincide in the low-density limit $(r_s\to\infty)$, where the density-dependent coefficient of the semi-infinite jellium approaches the slab-universal coefficient 1/2.

DOI: 10.1103/PhysRevB.80.235101 PACS number(s): 31.10.+z, 31.15.E-

I. INTRODUCTION

The jellium model of a metal surface, introduced by Bardeen in 1936, 1 is the simplest model which reproduces qualitatively, and sometimes quantitatively, the physical properties of real-metal surfaces.² While in his work Bardeen applied an approximated Hartree-Fock (HF) theory for the study of the electronic structure since the seminal work of Lang and Kohn³ the standard theoretical tool applied to the study of the electronic structure of metal surfaces has been density-functional theory (DFT).⁴ As in the original work of Lang and Kohn, most of the subsequent investigations have applied the local-density approximation (LDA) of DFT or some of its semilocal variants [generalized gradient approximation (GGA), meta-GGA, etc.]. This approach has been highly successful and routinely yields good results for global-surface properties such as work functions, surface energies, crystal-structure relaxation, and reconstruction, etc.⁵

At a more basic level, however, some problems still remain to be solved, concerning for instance the asymptotic behavior of the exchange-correlation (xc) potential of the widely used Kohn-Sham (KS) approach to DFT. In the LDA, this potential decays exponentially when evaluated in the vacuum region, instead of the expected imagelike $\alpha - e^2/z$ behavior.⁶ This qualitative failure of the LDA xc potential translates to a similar failure of the position-dependent xc energy per particle, $\varepsilon_{xc}(\mathbf{r})$, which is defined through⁷

$$E_{xc}[n] = \int n(\mathbf{r}) \varepsilon_{xc}(\mathbf{r}) d\mathbf{r}$$
 (1)

with $E_{xc}[n]$ being the xc-energy contribution to the universal energy functional of DFT and $n(\mathbf{r})$ representing the electron density. Three aspects of Eq. (1) are worth emphasizing: (i) it represents the basic expression for the LDA, in which the exact $\varepsilon_{xc}(\mathbf{r})$ of an arbitrary inhomogeneous electron system is replaced at each point \mathbf{r} by that of a homogeneous electron gas at the local density $n(\mathbf{r})$ and for a plethora of generalizations of the LDA, (ii) since $E_{xc}[n]$ can be split as the sum of exchange $(E_x[n])$ and correlation $(E_c[n])$ contributions, one can write $\varepsilon_{rc}(\mathbf{r}) = \varepsilon_r(\mathbf{r}) + \varepsilon_c(\mathbf{r})$, and (iii) the positiondependent xc energy per particle $\varepsilon_{xc}(\mathbf{r})$ entering Eq. (1) is not unique. One can always add to $\varepsilon_{rc}(\mathbf{r})$ an arbitrary function $\varepsilon(\mathbf{r})$ with the condition that weighted by the electron density $n(\mathbf{r})$ integrates to zero. Here we have chosen $\varepsilon_{rc}(\mathbf{r})$ to represent the interaction between a given electron at \mathbf{r} and its xc hole.

The goal of this work is to provide exact analytical and numerical calculations of the exact exchange $\varepsilon_x(\mathbf{r})$ for jellium slabs and the semi-infinite (SI) jellium. In particular, we analyze the asymptotic behavior of the exact $\varepsilon_x(\mathbf{r})$ in the vacuum region far away from the surface, and we find that there is a qualitative difference between $\varepsilon_x^{\text{Slab}}(z\to\infty)$ and $\varepsilon_x^{\text{SI}}(z\to\infty)$: both exhibit an imagelike behavior of the form $-ae^2/z(a>0)$ but with a coefficient a that while in the case of jellium slabs is universal and equal to 1/2 in the case of a

semi-infinite jellium depends on the density of the bulk material and only approaches 1/2 in the low-density limit. The results reported here should help to settle the still controversial issue of the asymptotic behavior of the position-dependent xc energy per particle and KS xc potential at metal surfaces. $^{7,9-11}$

Besides, being the results presented here exact at the exchange level, they should also serve as a benchmark against to which DFT *xc* calculations could be confronted, and hopefully improved, once reduced to their exchange-only version. In this context, very recently Luo *et al.*¹² have used a HF scheme to report self-consistent calculations of the surface energy and work function of jellium slabs.

The rest of the paper is organized as follows: in Sec. II we present the general theoretical background for both jellium slabs and the semi-infinite jellium, and we derive exact analytical expressions for the position-dependent exchange energy per particle in the vacuum region far away from the surface. Numerical calculations that are valid at all positions, from the bulk region to the vacuum, are reported in Sec. III. Section IV is devoted to the conclusions.

II. JELLIUM SLABS AND THE SEMI-INFINITE JELLIUM: THE EXACT ASYMPTOTIC BEHAVIOR

A. Jellium slabs

In the case of jellium slabs, with the discrete character of the positive ions inside the slab being replaced by a uniform distribution of positive charge (the jellium background), the positive jellium density is

$$n_{+}^{\text{Slab}}(z) = \bar{n}\,\theta(-z)\,\theta(d+z),\tag{2}$$

which describes a slab of width d, number density \overline{n} , ¹³ and jellium edges at z=-d and z=0. $\theta(z)$ represents the Heaviside step function: $\theta(z)=1$ if z>0 and $\theta(z)=0$ if z<0. The size of the slab is infinite in the x-y plane. The jellium slab is taken to be invariant under translations in the x-y plane so the KS eigenfunctions can be rigorously factorized as follows:

$$\varphi_{i,\mathbf{k}}(\mathbf{r}) = \frac{e^{i\mathbf{k}\cdot\boldsymbol{\rho}}}{\sqrt{A}}\,\xi_i(z),\tag{3}$$

where ρ and \mathbf{k} are the in-plane coordinate and wave vector, respectively, and A represents a normalization area in the x-y plane. $\xi_i(z)$ are normalized spin-degenerate eigenfunctions for electrons in slab-discrete levels (SDL) i(i=1,2,...) with energies ε_i ; they are the solutions of the effective one-dimensional KS equation

$$\hat{h}_{KS}^{i}(z)\xi_{i}(z) = \left[-\frac{\hbar^{2}}{2m_{e}}\frac{\partial^{2}}{\partial z^{2}} + V_{KS}(z) - \varepsilon_{i} \right] \xi_{i}(z) = 0$$
 (4)

with m_e being the electron mass. It is important to remark here that the factorization of the three-dimensional (3D) wave function as proposed in Eq. (3) is only valid for the case of a *local* potential as is the case of the KS implementation of DFT. On the other hand, in the HF approximation the nonlocality of the Fock potential introduces a coupling

between **k** and *i* quantum numbers. ¹² As a consequence, HF numerical calculations are more time consuming than the ones presented here, either LDA, KLI, ¹⁴ or OEP. ¹⁵

The local KS potential $V_{\rm KS}(z)$ entering Eq. (4) is the sum of two distinct contributions

$$V_{KS}(z) = V_{H}(z) + V_{YC}(z),$$
 (5)

where $V_{\rm H}(z)$ is the classical (electrostatic) Hartree potential, given by 16

$$V_{\rm H}(z) = -2\pi e^2 \int_{-\infty}^{\infty} dz' |z - z'| [n^{\rm Slab}(z') - n_{+}(z')]. \tag{6}$$

Here, $n^{\text{Slab}}(z)$ is the electron number density¹⁷

$$n^{\text{Slab}}(z) = \frac{1}{2\pi} \sum_{i}^{occ.} (k_F^i)^2 |\xi_i(z)|^2, \tag{7}$$

where $k_F^i = \sqrt{2m_e(\varepsilon_F - \varepsilon_i)}/\hbar$ and $\varepsilon_F = \varepsilon_F(\bar{n}, d)$ is the Fermi energy or chemical potential, which in turn is determined from the neutrality condition for the whole system by the condition $\Sigma_i^{occ.}(k_F^i)^2 = 2\pi d\bar{n}$. $V_{xc}(z)$ is the nonclassical xc potential, which is obtained as the functional derivative of the xc-energy functional $E_{xc}[n(z)]$ (Ref. 18)

$$V_{xc}(z) \equiv \frac{1}{A} \frac{\delta E_{xc}[n(z)]}{\delta n(z)}.$$
 (8)

Both for the slab and semi-infinite $[d \rightarrow \infty]$ limit of Eq. (2)] geometries, and as a consequence of the translational symmetry in the x-y plane, Eq. (1) simplifies to

$$E_{xc}[n] = A \int_{-\infty}^{\infty} dz n(z) \varepsilon_{xc}(z), \qquad (9)$$

where $\varepsilon_{xc}(z)$ is the position-dependent xc energy per particle at plane z. In the case of jellium slabs, the exchange-only contribution to $E_{xc}[n]$ (which is originated in the Pauli exchange hole with all other correlation effects excluded) is known to be given by the following expression:¹⁹

$$^{\mathrm{lab}}[n]$$

$$= -2e^{2}A\sum_{i,j}^{occ.} k_{F}^{i} k_{F}^{j} \int_{-\infty}^{\infty} dz \int_{-\infty}^{\infty} dz' \, \varphi_{i}(z,z') \varphi_{j}(z',z) F_{ij}(z,z'),$$
(10)

where $\varphi_i(z,z') = \xi_i(z)^* \xi_i(z')$ and

$$F_{ij}(z,z') = \frac{1}{4\pi} \int_0^\infty \frac{d\rho}{\rho} \frac{J_1(\rho k_F^i) J_1(\rho k_F^j)}{\sqrt{\rho^2 + (z - z')^2}}$$
(11)

with $J_1(x)$ being the cylindrical Bessel function of first order.²⁰

Comparison of Eqs. (9) and (10) yields the following expression for the exchange-only contribution to $\varepsilon_{xc}^{Slab}(z)$:

$$\varepsilon_x^{\text{Slab}}(z) = -\frac{2e^2}{n^{\text{Slab}}(z)} \sum_{i,j}^{occ.} k_F^i k_F^j \int_{-\infty}^{\infty} dz' \, \varphi_i(z,z') \varphi_j(z',z) F_{ij}(z,z'),$$
(12)

which can be interpreted as the energy due to the interaction of an electron at z and its exchange-only Pauli hole. In order to demonstrate that the exact-exchange energy per particle $\varepsilon_x^{slab}(z)$ of Eq. (12) represents indeed the interaction between an electron at z and its exact-exchange hole, we appeal to the following expression for the exchange hole for our slab geometry²¹

$$h_{x}(\mathbf{r}; \mathbf{r} + \mathbf{R}) = \frac{-1}{2(\pi \rho)^{2} n^{\text{Slab}}(z)} \sum_{i,j}^{occ.} k_{F}^{i} k_{F}^{j} J_{1}(\rho k_{F}^{i}) J_{1}(\rho k_{F}^{j})$$
$$\times \xi_{i}(z + Z)^{*} \xi_{i}(z) \xi_{i}(z + Z) \xi_{i}(z)^{*}, \tag{13}$$

which represents the density of the exchange hole at point $\mathbf{r}+\mathbf{R}$ (observational point) due to the presence of an electron located at \mathbf{r} . Owing to the translational symmetry in the x-y plane without loss of generality we have choose $\mathbf{r}=(0,z)$, $\mathbf{r}+\mathbf{R}=(\boldsymbol{\rho},z+Z)$. Using Eq. (13), and defining z'=z+Z, Eq. (12) may be rewritten as

$$\varepsilon_x^{\text{Slab}}(z) = \frac{e^2}{2} \int d\rho \int dz' \frac{h_x(z; \rho, z')}{\sqrt{\rho^2 + (z - z')^2}},$$
 (14)

which justifies the physical interpretation of $\varepsilon_x^{\rm Slab}(z)$ as the interaction energy of an electron located at z and the "charge distribution" given by $h_x(z;\rho,z')$. Equations (13) and (14) can also be used as a sort of alternative definition of the $\varepsilon_x^{\rm Slab}(z)$ investigated in this work as they solve the nonuniqueness of $\varepsilon_x^{\rm Slab}(z)$ which results from its definition through the exchange-only version of Eq. (9). ^{22,23}

1. Single-occupied slab-discrete level

In order to obtain the asymptotic behavior of $\varepsilon_x^{\text{Slab}}(z)$ at $z \to \infty$, we first restrict our analysis to the case where there is one single-occupied SDL.²⁴ In this special case, in which i = j = 1, Eq. (12) yields [see also Eqs. (7) and (11)]

$$\varepsilon_{x,1}^{\text{Slab}}(z) = -e^2 \int_{-\infty}^{\infty} dz' |\xi_1(z')|^2 \int_0^{\infty} \frac{d\rho}{\rho} \frac{[J_1(\rho k_F^1)]^2}{\sqrt{\rho^2 + (z - z')^2}},$$
(15)

or, equivalently (see Appendix)

$$\varepsilon_{x,1}^{\text{Slab}}(z) = -\frac{e^2}{2} \int_{-\infty}^{\infty} dz' \frac{|\xi_1(z')|^2}{|z-z'|} \left[1 - \frac{I_1(2k_F^1|z-z'|)}{k_F^1|z-z'|} + \frac{L_1(2k_F^1|z-z'|)}{k_F^1|z-z'|} \right]$$
(16)

with I_1 and L_1 being the modified Bessel and Struve functions, respectively.²⁰

We note that Eq. (16) is valid for *all* z, both inside and outside the jellium slab. Also, the cancellation of $n^{\text{Slab}}(z)$ which occurs in passing from Eqs. (12)–(15) allows for the numerical calculation of $\varepsilon_{x,1}^{\text{Slab}}(z)$ for arbitrarily large values of z.

Asymptotic behavior. For the slab geometry, it is permissible (and rigorous) to take the asymptotic limit $k_F^1|z-z'| \approx zk_F^1 \gg 1$ although the integral over z' runs from $-\infty$ to $+\infty$. This is due to the fact that for a given z the main contribution to the integral in Eq. (16) comes from values of z' inside the slab $(-d \lesssim z' \lesssim 0)$, as $\xi_1(z)$ decays exponentially one or two λ_F 's from each iellium edge.

At this point, we define $F(x) \equiv 1 - I_1(2x)/x + L_1(2x)/x$ and use the asymptotic expansions of I_1 and L_1 in the limit $x \gg 1$. We obtain²⁰

$$F(x \gg 1) \to 1 - \frac{2}{\pi x} + \frac{1}{2x^3} - \cdots$$
 (17)

Hence, as $zk_F^1 \gg 1$, Eq. (16) yields the following asymptotic behavior:

$$\varepsilon_{x,1}^{\text{Slab}}(z \to \infty) \to -\frac{e^2}{2z} \left(1 + \frac{\beta_1}{z} + \frac{\gamma_1}{z^2} + \cdots\right),$$
 (18)

where $\beta_1(d,r_s) = \overline{z}^1(d,r_s) - 2/[\pi k_F^1(d,r_s)]$ and $\gamma_1(d,r_s) = \overline{z}^{21}(d,r_s) - 4\overline{z}^1/[\pi k_F^1(d,r_s)]$, mean values being defined here as $\overline{O}^i = \int \xi_i(z)^* O(z) \xi_i(z) dz$. The r_s dependence of $\overline{z}^1(d,r_s)$ and $\overline{z}^{21}(d,r_s)$ comes from the self-consistent KS wave functions $\xi_i(z)$, which for a given d are different for different values of the slab density dictated by r_s . For details on the derivation of Eq. (18) from Eq. (16), we refer to the Appendix.

2. General situation

For the general situation where more than one SDL is occupied, we obtain the asymptotic limit of Eq. (12) by using the fact that for $z \to \infty$ (i) the electron density is dominated by the slowest decaying KS orbital, which corresponds to the *highest occupied* SDL (i=m) and (ii) the numerator of Eq. (12) is dominated by the term i=j=m since all $\xi_i(z)$ with $i \neq m$ decay exponentially two or three λ_F 's from each jellium edge. Hence, in the vacuum region far away from the surface we find

$$n^{\text{Slab}}(z \to \infty) \to \frac{(k_F^m)^2}{2\pi} |\xi_m(z)|^2 \tag{19}$$

and

$$\varepsilon_{x}^{\text{Slab}}(z \to \infty) \to -\frac{4\pi e^{2}}{|\xi_{m}(z)|^{2}} \int_{-\infty}^{\infty} dz' \, \varphi_{m}(z,z') \varphi_{m}(z',z) F_{mm}(z,z'),$$
(20)

or, equivalently [see Eq. (11)]

$$\varepsilon_x^{\text{Slab}}(z \to \infty) \to -e^2 \int_{-\infty}^{\infty} dz' |\xi_m(z')|^2 \int_0^{\infty} \frac{d\rho}{\rho} \frac{[J_1(\rho k_F^m)]^2}{\sqrt{\rho^2 + (z - z')^2}}.$$
(21)

Finally, following the same procedure as in the case of a single-occupied SDL, we find

$$\varepsilon_x^{\text{Slab}}(z \to \infty) \to -\frac{e^2}{2z} \left(1 + \frac{\beta_m}{z} + \frac{\gamma_m}{z^2} + \cdots \right),$$
 (22)

where $\beta_m(d,r_s) = \overline{z}^m(d,r_s) - 2/[\pi k_F^m(d,r_s)]$ and $\gamma_m(d,r_s) = \overline{z}^{2m}(d,r_s) - 4\overline{z}^m(d,r_s)/[\pi k_F^m(d,r_s)]^{.25}$

This result represents a straightforward generalization of the result presented above [Eq. (18)] for the case of one single-occupied SDL. At this point, it is interesting to note that the leading contribution to $\varepsilon_x^{\text{Slab}}(z \to \infty) \to -e^2/2z$ can be easily obtained directly from Eq. (15) or (21), by approximating the argument inside the square root by z (in the large z limit), and using the normalization of the KS orbitals $\xi_i(z)$ and the identity $\int_0^\infty dx J_1(x)^2/x = 1/2$.

By considering a slab of thickness sufficiently large to make the energy spectrum *continuous*, Solamatin and Sahni¹⁰ reached the conclusion that far away from the slab the so-called Slater potential $V_S(z)$ [which is twice the exchange energy per particle: $V_S(z) = 2\varepsilon_x(z)$] decays as $-e^2/z^2$, in contrast with the asymptotic structure dictated by Eq. (22). This result is, however, not correct due to the fact that for a finite jellium slab (no matter how thick it is) the slab *intrinsic* discrete spectrum [corresponding to the eigenvalues ε_i entering Eq. (4)] can never be replaced by a continuous one.

Equation (22) leads us to the conclusion that in the vacuum region of a finite jellium slab and at distances from the surface that are large compared to $1/k_F^m$ (which is typically larger than the slab thickness d), $\varepsilon_x^{\mathrm{Slab}}(z\to\infty)\to -e^2/2z$, which is exactly half the corresponding KS exact-exchange potential $V_x(z\to\infty)\to -e^2/z$. Hence, as in the case of finite systems, 27 the Slater potential $V_S(z)$ of jellium slabs [or, equivalently, twice the exchange energy per particle $\varepsilon_x(z)$] embodies the asymptotics of the KS exchange potential $V_x(z)$.

In contrast, Solamatin and Sahni^{9,10} concluded that in the case of a semi-infinite jellium only *half* the Slater potential embodies the asymptotics of the KS exchange potential, i.e., $V_x(z\rightarrow\infty)=\varepsilon_x(z\rightarrow\infty)$ but Nastos¹¹ claimed that $V_x(z\rightarrow\infty)=2\varepsilon_x(z\rightarrow\infty)$ so there is still something remaining to be clarified on this issue. Work along these lines is now in progress.²⁸

B. Two-dimensional electron gas

The exchange energy of a strict two-dimensional (2D) electron gas can be obtained from that of a jellium slab with a single-occupied SDL [Eq. (10) with i=j=1], by first performing the one-dimensional nonuniform scaling²⁹

$$n_{\lambda}^{\text{Slab}}(z) = \lambda n^{\text{Slab}}(\lambda z)$$
 (23)

and then taking the limit as $\lambda \to \infty$. The scaling above preserves the total number of electrons. Noting that for a single-occupied SDL the jellium-slab exchange energy takes the following form:

$$E_x^{\text{Slab}}[n] = -\frac{2\pi e^2 A}{(k_F^1)^2} \int_0^\infty \frac{d\rho}{\rho} [J_1(k_F^1\rho)]^2 \times \int_{-\infty}^\infty dz \int_{-\infty}^\infty dz' \frac{n^{\text{Slab}}(z)n^{\text{Slab}}(z')}{\sqrt{\rho^2 + (z - z')^2}}, \qquad (24)$$

where

$$n^{\text{Slab}}(z) = \frac{(k_F^1)^2}{2\pi} |\xi_1(z)|^2, \tag{25}$$

we find

$$E_x^{\text{2D}} \equiv \lim_{\lambda \to \infty} E_x^{\text{Slab}} [n_\lambda^{\text{Slab}}] = -N \frac{4}{3\pi} e^2 k_F^1, \tag{26}$$

where $N=A(k_F^1)^2/(2\pi)$ represents the total number of electrons. Previously, this scaling limit had been formulated in a different way, resulting in the much generous constraint that the exchange energy per particle in the 2D $(\lambda \to \infty)$ limit should be greater than $-\infty$.^{29–31} It is interesting to note that the exchange-energy functional as given by Eq. (24) is an *explicit* functional of the density, which is only possible in this single-occupied SDL case, due to the simple (invertible) relation between density and wave function, as given by Eq. (25). In the general, many SDL occupied case, Eq. (25) is replaced by Eq. (7), the direct inversion from wave functions to density is not feasible anymore, and the exchange-energy functional is an explicit functional of the KS orbitals, but an *implicit* functional of the density, as in Eq. (10).

We note at this point that the exchange energy of a strict 2D electron gas can also be obtained directly from Eq. (15) through the replacement $\xi_1(z') \rightarrow \sqrt{\delta(z')}$, with $\delta(z')$ being the Dirac delta function, and taking z=0

$$E_x^{\text{2D}} = -Ne^2 \int_0^\infty \frac{d\rho}{\rho^2} [J_1(\rho k_F^1)]^2 = -N \frac{4}{3\pi} e^2 k_F^1.$$
 (27)

Either from Eq. (26) or (27), we find for the exchange energy per particle of the strict 2D homogeneous electron gas the well-known result $\varepsilon_x^{\rm 2D} = E_x^{\rm 2D}/N = -(4/3\pi)e^2k_F^{\rm 1.32}$

C. Semi-infinite jellium

In the case of a semi-infinite jellium, a half space filled with a uniform distribution of positive charge (the jellium background), the jellium density is

$$n_{\perp}^{SI}(z) = \bar{n}\,\theta(-z) \tag{28}$$

with the jellium edge at z=0 defining the surface of a metal. As in the case of jellium slabs, the semi-infinite jellium is invariant under translations in the x-y plane so the KS eigenfunctions can be factorized as follows:

$$\varphi_{k_z,\mathbf{k}}(\mathbf{r}) = \frac{e^{i\mathbf{k}\cdot\boldsymbol{\rho}} \,\xi_{k_z}(z)}{\sqrt{A}},\tag{29}$$

where ρ and \mathbf{k} are the in-plane coordinate and wave vector, respectively, and A(L) represents a normalization area (length). $\xi_{k_z}(z)$ are spin-degenerate eigenfunctions for electrons with a continuous energy spectrum $\varepsilon_{k_z} = V_{\rm KS}(-\infty) + (\hbar k_z)^2/2m_e$ (k_z is a continuum quantum number). They are the solutions of the effective one-dimensional KS equation

$$\hat{h}_{KS}^{k_z}(z)\xi_{k_z}(z) = \left[-\frac{\hbar^2}{2m_e} \frac{\partial^2}{\partial z^2} + V_{KS}(z) - \varepsilon_{k_z} \right] \xi_{k_z}(z) = 0.$$
(30)

The KS potential $V_{\rm KS}(z)$ is given by Eq. (5), as in the case of a jellium slab but with the slab electron density of Eq. (7) being replaced by the SI electron density

$$n^{SI}(z) = \frac{1}{4\pi^2} \int_{-k_T}^{k_F} (k_F^2 - k_z^2) |\xi_{k_z}(z)|^2 dk_z.$$
 (31)

In the case of a semi-infinite jellium, the position-dependent exchange energy per particle at plane z is given by the following expression:

$$\varepsilon_{x}^{SI}(z) = -\frac{e^{2}}{2\pi^{2}n^{SI}(z)} \int_{-k_{F}}^{k_{F}} dk_{z} \int_{-k_{F}}^{k_{F}} dk'_{z} (k_{F}^{2} - k_{z}^{2})^{1/2}$$

$$\times (k_{F}^{2} - k'_{z}^{2})^{1/2} \int_{-\infty}^{\infty} dz' \, \varphi_{k_{z}}(z, z') \varphi_{k'_{z}}(z', z) F_{k_{z}k'_{z}}(z, z'),$$
(32)

where $\varphi_{k_z}(z,z') = \xi_{k_z}(z)^* \xi_{k_z}(z')$, and $F_{k_z k_z'}(z,z')$ is of the form of Eq. (11) but with $k_F^i(k_F^i)$ being replaced by $\begin{bmatrix} k_F^2 - k_z^2 \end{bmatrix}^{1/2} (\begin{bmatrix} k_F^2 - k_z'^2 \end{bmatrix}^{1/2})$.

Asymptotic behavior. The derivation of the asymptotic limit of $\varepsilon_x^{\rm SI}(z)$ is more delicate than in the case of jellium slabs due to the fact that in the present case we have a continuous energy spectra. Hence, the crucial argument that we have used to derive the asymptotic behavior for jellium slabs, concerning the fact that in that case the highest occupied SDL dominates in the vacuum region far away from the surface is not so transparent when the spectrum is continuous. Stated in other words, contributions to the asymptotic position-dependent exchange energy of Eq. (32) come indeed from values of k_z and k_z' that approach k_F but not necessarily only from the highest occupied value, i.e., from $k_z = k_z' = k_F$.

The asymptotic behavior of Eq. (32) was analyzed by Nastos¹¹ by assuming that at $z \to \infty$ the KS potential $V_{\rm KS}(z)$ takes the imagelike form $V_{\rm KS}(z \to \infty) \to -\alpha_{\rm KS} e^2/z$ with $\alpha_{\rm KS}$ positive but otherwise arbitrary. One finds that in the vacuum region far away from the surface $(z \to \infty)$ the KS orbitals ξ_{k_z} can be expanded with respect to the KS orbital at $k_z = k_F$ as follows: 11,33

$$\xi_k(z \to \infty) \to \xi_{k_F}(z \to \infty)e^{-\alpha z(k_F - k)}$$
 (33)

with

$$\xi_{k_F}(z \to \infty) \propto e^{-z\sqrt{2m_eW/\hbar^2}} (2z\sqrt{2W})^{\alpha_{\rm KS}/\sqrt{2m_ea_0^2W/\hbar^2}},$$
 (34)

 α standing for the square root of the ratio between the Fermi energy and the work function $W(\alpha^2 = \varepsilon_F/W)$. By introducing Eqs. (33) and (34) into Eqs. (31) and (32), one finds^{11,33}

$$n^{\rm SI}(z \to \infty) \to \frac{3\bar{n}}{4(\alpha k_F z)^2} |\xi_{k_F}(z \to \infty)|^2$$
 (35)

and

$$\varepsilon_x^{SI}(z \to \infty) \to -\frac{\pi + 2\alpha \ln(\alpha)}{2\pi(1 + \alpha^2)} \frac{e^2}{z}.$$
 (36)

Furthermore, the asymptote of Eq. (36) does not depend on the actual form of $\xi_{k_F}(z \rightarrow \infty)$. This is due to a cancellation, when z is large, of the orbitals $\xi_{k_F}(z \rightarrow \infty)$ entering the numerator and denominator of Eq. (32). This is the reason why the leading term in the expansion of $\varepsilon_x^{\rm SI}(z \rightarrow \infty)$ is independent of $\alpha_{\rm KS}$. That means that the result remains valid also in the absence of this imagelike contribution, i.e., even assuming that the KS potential $V_{\rm KS}(z)$ entering Eq. (4) decays exponentially as $z \rightarrow \infty$.

The asymptotic behavior dictated by Eq. (36) was obtained independently by Solamatin and Sahni using a somehow less general but otherwise quite different approach. 9,10,34 They approximated the KS potential $V_{KS}(z)$ entering Eq. (30) by a finite-linear-potential model at the interface region and used the corresponding orbitals in each of the three regions where the model was defined: trigonometric functions (in the bulk region), Airy functions (near the surface), and exponential decaying functions (in the vacuum). As the only thing that matters in obtaining the asymptote of Eq. (36) is the correct expansion of the KS orbitals with respect to the KS orbital at $k_z = k_F$ [as given by Eq. (33)] and with this general expansion being fulfilled also within the finite-linear-model potential used in Refs. 9 and 10, Solamatin and Sahni obtained Eq. (36) which is valid in general. It is also worth of address the fact that the result of Eq. (36) is in contrast with the asymptotic behavior $\varepsilon_r(z \to \infty) \to -e^2/4z$ that one obtains for the exchange energy per particle in the case of the Airy edge electron gas.35 This is due to the fact that the asymptotic behavior of the solutions of the Airy edge gas is different from the one given by Eq. (33) as for this model the potential increases linearly with distance in the vacuum region, instead of approaching a constant value. An analysis of the so-called Pauli and lowest-order correlation-kinetic components of the exchange energy per particle $\epsilon_r(z \to \infty)$ can be found in Ref. 33.

III. NUMERICAL RESULTS

All the numerical calculations presented below have been carried out by ignoring all correlation effects (beyond the Pauli exchange). By this we mean that the xc potential $V_{xc}(z)$ entering Eq. (4) has been replaced by the exchange-only contribution $V_r(z)$, disregarding $V_c(z)$, both for jellium slabs and for the semi-infinite jellium. In the case of jellium slabs, $V_r(z)$ and the corresponding KS orbitals of Eq. (4) can be obtained through the solution of the discrete version of the x-only optimized effective potential (OEP) method, as given for example by Eq. (14) or (20) of Ref. 36. This code is feasible and we have at our disposal these self-consistent exact-exchange (OEP) KS orbitals and exchange potentials.^{26,36} Alternatively, an approximate way to obtain $V_x(z)$ and the corresponding KS orbitals (the exchange-only LDA orbitals) is to replace the actual exchange potential $V_{\rm r}(z)$ by the exchange potential of a uniform electron gas at

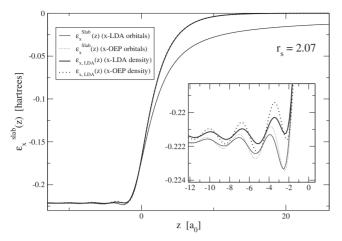


FIG. 1. $\varepsilon_x^{\text{Slab}}(z)$ for r_s =2.07 and slab width d=4.3 λ_F . The curves-denoted "slab" have been evaluated from Eq. (12), by using exchange-only LDA orbitals (solid line) and exact-exchange (OEP) orbitals (dotted line). The curves denoted "LDA" have been evaluated from the well-known LDA formula $\varepsilon_{x,\text{LDA}}(z)$ = $-(3/4\pi)[3\pi^2n(z)]^{1/3}$ (hartrees) with n(z) being the exchange-only self-consistent electron density obtained with the use of exchange-only LDA orbitals (wide solid line) and exact-exchange (OEP) orbitals (wide dotted line). Inset: enlarged view of the bulk region near the surface. The bulk value of ε_x for this electron density is $-0.22134(e^2/a_0)$.

the local electron density n(z), i.e., $V_x^{\text{LDA}}(z) = -[6n(z)/\pi]^{1/3}$ (hartrees).

Fig. 1 shows a comparison of (i) the well-known LDA energy exchange per particle $\varepsilon_{x \text{ LDA}}(z) =$ $-(3/4\pi)[3\pi^2n(z)]^{1/3}$ (hartrees) with n(z) being the selfconsistent electron density obtained with the use of either exchange-only LDA orbitals (wide solid line) or exactexchange (OEP) orbitals (wide dotted line) with (ii) the exact-exchange energy per particle $\varepsilon_x^{\text{Slab}}(z)$ of Eq. (12) obtained by using, as before, either exchange-only LDA orbitals (solid line) or exact-exchange (OEP) orbitals (dotted line). It is important to note that while both alternative evaluations of $\varepsilon_{x,LDA}(z)$ fail badly in the vacuum region where the actual exchange energy per particle exhibits an imagelike asymptotic behavior, the use of LDA orbitals in Eq. (12) results in an exchange energy per particle (solid line) that on the scale of the figure is nearly identical to the exact fully self-consistent result (dotted line). Small differences introduced by the use of LDA orbitals (see the inset) are mostly localized in the bulk region near the surface, where Friedeltype oscillations appear to be too weak in this approximation.

The numerical methods that we have used to obtain exact-exchange (OEP) orbitals and exchange-only LDA orbitals suffer from instabilities in the vacuum region far from the surface. As in this region exchange-only LDA orbitals are stabler than their OEP counterparts and the results presented in this work do not depend significantly on whether exact-exchange (OEP) or exchange-only LDA orbitals are used in Eq. (12) (see Fig. 1), all the calculations presented below have been obtained with the use of exchange-only LDA orbitals. We emphasize, however, that this is not a crucial ap-

proximation and that the magnitude of the error that it introduces is given by the almost indistinguishable difference between the full and dotted lines in Fig. 1.

The numerical self-consistent calculations presented in Fig. 1 and in the remaining of this section (which are all obtained from either Eq. (12) or Eq. (32) with the use of exchange-only LDA orbitals) have been performed as follows. For jellium slabs, two infinite barriers have been located in the vacuum region far enough away from the two surfaces, in such a way that all the numerical results be independent of their precise location,³⁷ and the KS equations have been solved through a straightforward discretization in real space along the one-dimensional coordinate z. In the case of the semi-infinite jellium, the KS equations have been solved by following the general procedure introduced by Lang and Kohn.³ This consists of defining three regions for the solution of the KS equation: far left (bulk region), central (a few λ_E 's to the left and to the right of the jellium edge) and far right (vacuum region). In the bulk region, the KS eigenfunctions are taken to be of the form $\xi_k(z) = \sin(kz)$ $-\gamma_k$), where γ_k are phase shifts, and this fixes an overall normalization constant. In the central region, we define a mesh of N points between z_1 and $z_N(z_1 < z_N)$, the first point z_1 being chosen far enough from the jellium edge in the bulk so that the Friedel oscillations can be neglected, and the outer point z_N being chosen to be far enough from the jellium edge into the vacuum so that the effective one-electron potential is negligibly small. Since $V_{KS}(z) \sim 0$ for $z \ge z_N$, the orbitals can be approximated as $\xi_k(z_N) = ae^{-k^*z}$ where a is a constant and $k^* = (-2m_e \varepsilon_{k_z}/\hbar^2)^{1/2}$. The KS orbitals at the mesh points are calculated by using the Numerov integration procedure.³⁸ As in the vacuum region the orbitals follow exponential form, it is numerically most stable to integrate them inward, so the Numerov integration procedure in this case is given by

$$\xi_{k}(z_{i-1}) = \frac{2 + 10h[V_{KS}(z_{i}) - \varepsilon_{k_{z}}]}{1 - h[V_{KS}(z_{i-1}) - \varepsilon_{k_{z}}]} \xi_{k}(z_{i})$$
$$- \frac{1 - h[V_{KS}(z_{i+1}) - \varepsilon_{k_{z}}]}{1 - h[V_{KS}(z_{i-1}) - \varepsilon_{k_{z}}]} \xi_{k}(z_{i+1}), \tag{37}$$

where $h=(z_{i+1}-z_i)^2/12$. Finally, matching the KS orbitals in the central region with the corresponding analytical expression in the bulk region $[\xi_k(z)=\sin(kz-\gamma_k)]$ determines the constant a.

A. Jellium slabs

In Fig. 2, we consider a thin jellium slab with r_s =2.07 (corresponding to the average electron density of Al) and d =0.3 λ_F . This slab contains *one* single-occupied SDL so that we compare our full numerical calculation of Eq. (12) (solid line) with the asymptote of Eq. (18) (dashed-dotted line). We see that $\varepsilon_x^{\text{Slab}}(z)$ reaches Eq. (18) at about one λ_F from the jellium edge and reaches the asymptote $-e^2/2z$ at a few Fermi wavelengths ($\sim 5-6\lambda_F$) from the surface.

In Fig. 3, we consider a jellium slab with r_s =2.07 and d=4 λ_F . For this particular case, *nine* SDL's are occupied, i.e., $\varepsilon_9 < \varepsilon_F < \varepsilon_{10}$, so we compare our full numerical calculation

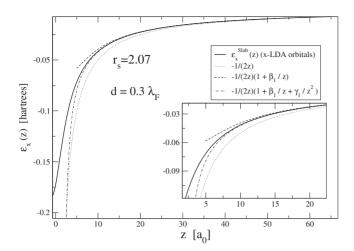


FIG. 2. Position-dependent exchange energy per particle for a thin jellium slab with r_s =2.07 and d=0.3 λ_F ≈2 a_0 . Solid line: full numerical calculation of Eq. (12). Dashed-dotted lines: asymptote of Eq. (18); the dashed (dotted) lines represent the asymptote of Eq. (18) with the last term (last two terms) neglected. Inset: enlarged view of the asymptotic region.

of Eq. (12) (solid line) with the asymptote of Eq. (22) (dashed-dotted line). The main message of this figure is that (i) in the vacuum region far away from the surface $\varepsilon_x^{\text{Slab}}(z)$ is dominated by the term i=j=m (dashed-double dotted line) and (ii) $\varepsilon_x^{\text{Slab}}(z)$ reaches the asymptote $-e^2/2z$ only at a distance from the jellium edge of several Fermi wavelengths ($\sim 8\lambda_F$). We remind here that point (i) above was our main assumption in the derivation of the slab asymptotic limit of Eq. (22). This assumption is fully justified after the numerical results shown in Fig. 3.

At this point, with a few algebraic manipulations, we rewrite the asymptote of Eq. (22) in the physically motivated imagelike form

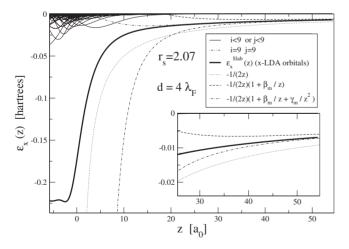


FIG. 3. Same as Fig. 2 but for a slab with $d=4\lambda_F$, with nine SDL occupied. Full thick line, $\varepsilon_\chi^{\rm Slab}(z)$ from Eq. (12); dotted, dashed, and dashed-dotted lines, asymptotic expansions from Eq. (22). The contribution from each pair (i,j) of occupied SDL to the total $\varepsilon_\chi^{\rm Slab}(z)$ are represented with thin full lines, except for the last contribution (i=j=9). Inset: enlarged view of the asymptotic region.

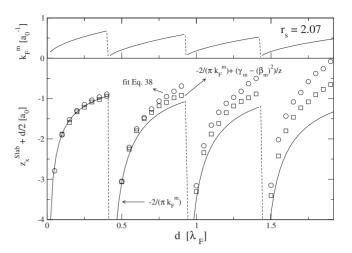


FIG. 4. Parameter $z_x^{\text{Slab}}(d,r_s=2.07,z)$ from Eq. (38), as a function of d, in several approximations. Full line, $z_x^{\text{Slab}}(d,r_s=2.07,z)$ $\rightarrow \infty) + d/2 = -2/\pi k_F^m(d,r_s=2.07)$; squares, Eq. (40); circles, fit to Eq. (38). Upper panel, $k_F^m(d)$ as a function of d.

$$\varepsilon_x^{\mathrm{Slab}}(z \to \infty) \to -\alpha_x^{\mathrm{Slab}} \frac{e^2}{[z - z_x^{\mathrm{Slab}}(d, r_s, z)]},$$
 (38)

where

$$\alpha_x^{\text{Slab}} = 1/2 \tag{39}$$

and $z_x^{\text{Slab}}(d,r_s,z)$, which represents the location of the socalled image plane, results in

$$z_x^{\text{Slab}}(d, r_s, z) = \beta_m(d, r_s) + \frac{\gamma_m(d, r_s) - [\beta_m(d, r_s)]^2}{z} + O\left(\frac{1}{z^2}\right).$$
(40)

As $z \to \infty$, $z_x^{\text{Slab}}(d, r_x, z)$ reaches a finite value, given by

$$z_{x}^{\text{Slab}}(d, r_{s}, z \to \infty) \to \beta_{m}(d, r_{s}) = \overline{z}^{m}(d, r_{s}) - 2/\pi k_{F}^{m}(d, r_{s})$$
$$= -d/2 - 2/\pi k_{F}^{m}(d, r_{s}). \tag{41}$$

In Fig. 4, we plot a comparison of Eq. (41) (solid line) with the image-plane position that we obtain by fitting our full numerical calculation of Eq. (12) with the imagelike Eq. (38) and $\alpha_x^{\text{Slab}} = 1/2$ (empty circles). For this, we have used a fit region of width $2\lambda_F$ centered at $6\lambda_F$ from the jellium edge in the vacuum. Differences between Eq. (41) (solid line) and our numerical estimate (empty circles), which in the case of very thin films are negligible, are entirely due to the fact that the fitting of the numerical calculation must be carried out in a vacuum region that extends very far away from the surface. Empty squares correspond to the result of Eq. (40), including the correction to the leading term and taking $z=6\lambda_E$ (which is the average value of the fit region indicated above). According to Eq. (41), $z_x^{\rm Slab}(d) + d/2$ is inversely proportional to $k_{\rm F}^{\rm m}(d)$, which exhibits an oscillatory behavior as a function of the slab width d (see the solid line in the upper part of Fig. 4) going to zero every time a SDL becomes occupied. Hence, the location of the image plane becomes infinitely negative every time a SDL becomes occupied, which results in the strong finite-size oscillations shown in Fig. 4.

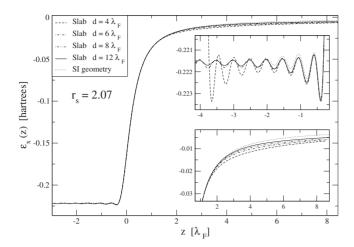


FIG. 5. $\varepsilon_x^{\text{Slab}}(z)$ for r_s =2.07, slabs with d=4, 6, 8, and 12 λ_F . Dotted line, $\varepsilon_x^{\text{SI}}(z)$ for the semi-infinite case, from Eq. (32). Upper inset: enlarged view of the bulk region. Lower inset: asymptotic region.

B. Semi-infinite jellium

Now we focus on a comparison between our full numerical jellium-slab and semi-infinite-jellium calculations of the position-dependent exchange energy per particle (see Fig. 5). In the bulk, as d increases the slab calculations converge with the semi-infinite calculation (see the inset at the upper part of Fig. 5) and both slab and semi-infinite calculations approach in the bulk region far away from the surface the exchange energy per particle of a 3D homogeneous electron gas, $\varepsilon_x^{3D}/(e^2/a_0) = -(3/4\pi)(9\pi/4)^{1/3}/r_s \approx -0.22134$. In the vacuum, however, there is always a region far enough away from the surface where the jellium slab and the semi-infinite jellium behave differently: while all slab calculations converge to an imagelike behavior of the form of Eq. (38) with $\alpha_x^{\text{Slab}} = 1/2$, the semi-infinite $\varepsilon_x^{\text{SI}}(z \to \infty)$ exhibits an imagelike behavior in agreement with Eq. (36) (see Fig. 6). Figure 5 also shows that as the width d increases the slab $\varepsilon_x^{\text{Slab}}(z)$ coincides with the semi-infinite $\varepsilon_x^{\rm SI}(z)$ in a wider vacuum region near the surface (see the lower inset of Fig. 5).

Figure 6 shows a comparison of our full numerical calculation of Eq. (32) with the asymptote of Eq. (36) (solid and

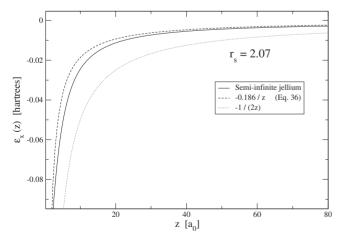


FIG. 6. Asymptotic behavior of $\varepsilon_x^{SI}(z)$ for the semi-infinite case, and comparison with Eq. (36) and the asymptote form of Eq. (22).

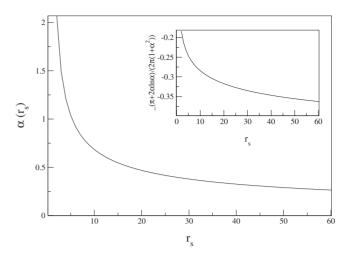


FIG. 7. $\alpha(r_s) = \sqrt{\varepsilon_F(r_s)/W(r_s)}$ versus r_s , for the semi-infinite case. Inset, the coefficient $-[\pi + 2\alpha \ln(\alpha)]/[2\pi(1+\alpha^2)]$ of Eq. (36) versus r_s .

dashed lines, respectively) for r_s =2.07. In this case, $\alpha = \sqrt{\varepsilon_F/W}$ =2.048 (as obtained from our exchange-only LDA self-consistent calculation of the work function W) and Eq. (36) yields $\varepsilon_x^{SI}(z \to \infty) \to -0.18622e^2/z$ (dashed line), which is in contrast with the asymptote of Eq. (22) (dotted line) that holds in the case of jellium slabs. The same comparison has been done for other values of r_s and we have found that our full numerical calculation is always very close (as in Fig. 6) to the asymptote of Eq. (36).

Finally, we display in Fig. 7 our exchange-only LDA self-consistent calculation of the coefficient $\alpha = \sqrt{\varepsilon_F/W}$ in a wide range of electron densities. It is important to note that the corresponding coefficient $[\pi + 2\alpha \ln(\alpha)]/[2\pi(1+\alpha^2)]$ (see the inset to Fig. 7) entering Eq. (36) is close to 1/4 at metallic densities $(r_s = 2 - 6)$. Fig. 7 also shows that only at extremely low densities the coefficient α approaches zero thereby the coefficient $[\pi + 2\alpha \ln(\alpha)]/[2\pi(1+\alpha^2)]$ of Eq. (36) approaching 1/2. Hence, the asymptotic limits of $\varepsilon_x^{\rm Slab}(z)$ and $\varepsilon_x^{\rm SI}(z)$ only coincide in the low-density limit $(r_s \rightarrow \infty)$.

IV. SUMMARY AND CONCLUSIONS

We have presented a detailed analysis of the positiondependent exchange energy per particle $\varepsilon_r(z)$ at jellium slabs and the semi-infinite jellium. For jellium slabs, we have found that in the vacuum region far away from the surface $\varepsilon_r^{\text{Slab}}(z \to \infty) \to -e^2/(2z)$, independent of the bulk electron density. This is the equivalent to the well-known result $\varepsilon_r(\mathbf{r} \to \infty) \to -e^2/(2r)$, which holds in the case of localized finite systems such as atoms and molecules.4 The equivalence between these results is however not straightforward since slabs have an extended character in the x-y plane, being "localized" only along the z coordinate. In the vacuum side of the surface there is a region where $\varepsilon_x^{\text{Slab}}(z)$ coincides with $\varepsilon_{\rm r}^{\rm SI}(z)$ and this region increases as d increases. The fitting of our numerical calculations of $\varepsilon_x^{\text{Slab}}(z)$ to a physically motivated imagelike expression is feasible but the resulting location of the image plane $[z_x^{Slab}(d,r_s,z)]$ shows strong finitesize oscillations. In particular, we have shown analytically that $z_x^{\text{Slab}}(d,r_s,z\rightarrow\infty) = -d/2 - 2/\pi k_F^m(d,r_s)$, $k_F^m(d,r_s)$ being a signature of the energy of the highest occupied SDL with respect to the Fermi level.

For a semi-infinite jellium, we have found that our numerical calculations agree well with the analytical asymptote [see Eq. (36)] obtained in Refs. 9-11 and 33, which approaches the slab asymptote $-e^2/2z$ only in the extreme lowdensity limit $(r_s \to \infty)$. We attribute the qualitatively different behavior of $\varepsilon_x^{\text{Slab}}(z \to \infty)$ and $\varepsilon_x^{\text{SI}}(z \to \infty)$ to the fact that these asymptotes are approached in different ranges. While in the case of the semi-infinite iellium the asymptote is reached at distances z from the surface that are large compared to the Fermi wavelength (the only existing length scale in this model), for slabs the asymptote is reached at distances z from the surface that are large compared to $1/k_E^m$ (which is typically larger than the slab thickness d). For thick slabs with $d \gg \lambda_F$ (λ_F being the Fermi wavelength), $\varepsilon_x^{\text{Slab}}(z)$ first coincides with $\varepsilon_r^{SI}(z)$ [dictated by Eq. (36) at $z \gg \lambda_F$] in the vacuum region near the surface (see Fig. 5) but at distances from the surface that are large compared to $1/k_F^m$, $\varepsilon_x^{\rm Slab}(z)$ turns to the slab imagelike behavior of the form of Eq. (22) [or, equivalently, Eq. (38) with $\alpha_x^{\text{Slab}} = 1/2$]; in the limit as [or, equivalently, Eq. (38) with $\alpha_x^{\text{SM}} = 1/2$]; in the limit as $d \to \infty$ (i.e., when the jellium slab becomes semi-infinite), $\varepsilon_x^{\text{Slab}}(z \to \infty)$ coincides with $\varepsilon_x^{\text{SI}}(z \to \infty)$ everywhere. In the low-density limit, where $\lambda_F \to \infty$, the condition $d \gg \lambda_F$ is never fulfilled and $\varepsilon_x^{\text{Slab}}(z)$ reaches (at $z \gg 1/k_F^m$) one single asymptote: the slab imagelike behavior of the form of Eq. (22) [or, equivalently, Eq. (38) with $\alpha_x^{\text{Slab}} = 1/2$], which turns out to coincide with the semi-infinite-jellium asymptotic behavior distorted by Eq. (36) havior dictated by Eq. (36).

Finally, we note that as $\varepsilon_{xc}(z) = \varepsilon_x(z) + \varepsilon_c(z)$, the same conclusion is expected to be valid for the exchange contribution to the position-dependent xc energy per particle. Recent developments concerning the asymptotic behavior of the correlation contribution to the KS exchange-correlation potential $V_{xc}(z)$ of a semi-infinite jellium can be found in Ref. 33.

ACKNOWLEDGMENTS

C.M.H wishes to acknowledge the financial support received from CONICET of Argentina. C.R.P. was supported by the European Community through a Marie Curie IIF (Grant No. MIF1-CT-2006-040222) and CONICET of Argentina under Grant No. PIP 5254. J.M.P. acknowledges partial support by the University of the Basque Country, the Basque Unibertsitate eta Ikerketa Saila, and the Spanish Ministerio de Educación y Ciencia (Grants No. FIS2006-01343 and No. CSD2006-53).

APPENDIX: DERIVATION OF ASYMPTOTIC EXPRESSIONS

Here we will shown in detail how to go through Eqs. (15)–(18) in the text. Starting from Eq. (15), one first notice that³⁹

$$\int_0^\infty \frac{dx}{x} \frac{J_1^2(ax)}{\sqrt{x^2 + y^2}} = \frac{1}{2|y|} \left[1 - \frac{I_1(2a|y|)}{a|y|} + \frac{L_1(2a|y|)}{a|y|} \right]$$
(A1)

with I_1 and L_1 being the modified Bessel and Struve functions, respectively. Substitution of Eq. (A1) in Eq. (15) yields at once Eq. (16). Now, in the asymptotic limit⁴⁰

$$L_1(x \gg 1) \to I_1(x \gg 1) - \frac{2}{\pi} + \frac{2}{x^2} - \cdots,$$
 (A2)

which inserted in the definition of the function F(x) yields Eq. (17). Substitution of this expansion for F(x) in Eq. (16) leads to the expression

$$\varepsilon_{x,1}^{\text{Slab}}(z \to \infty) \to -\frac{e^2}{2} \int_{-\infty}^{\infty} dz' \frac{|\xi_1(z')|^2}{|z - z'|} \left[1 - \frac{2}{\pi} \frac{1}{k_F^1 |z - z'|} + \frac{1}{2} \frac{1}{(k_F^1 |z - z'|)^3} - \cdots \right], \tag{A3}$$

$$= -\frac{e^2}{2} \int_{-\infty}^{\infty} dz' \frac{|\xi_1(z')|^2}{|z-z'|} + \frac{e^2}{\pi k_F^1} \int_{-\infty}^{\infty} dz' \frac{|\xi_1(z')|^2}{|z-z'|^2} - \frac{e^2}{4(k_F^1)^3} \int_{-\infty}^{\infty} dz' \frac{|\xi_1(z')|^2}{|z-z'|^4} + \cdots$$
(A4)

Expanding the denominators of Eq. (A4) in the large z limit, the different contributions in Eq. (18) arise. For instance, the leading contribution $-e^2/(2z)$ comes from the first term on the rhs in Eq. (A4) with |z-z'| approximated by z. It is interesting to note that one important feature of this result, as is its material and slab-size independence, is consequence (in this context) of the normalization of the SDL wave functions. On more general grounds, and returning to the alternative definition of $\varepsilon_x^{\text{Slab}}(z)$ given in Eq. (14), this is more physically understood as a consequence of that the integral of $h_x(z;\rho,z+Z)$ over all possible "observational" coordinates $(\hat{\rho}, Z)$ is exactly $-1.^{21}$ The next term in the expansion, proportional to β^{1} and with decay z^{-2} , is obtained from the subleading contribution of the first term on the rhs in Eq. (A4), together with the leading contribution from the second term. To the order explicitly displayed in Eq. (18), no contribution arises from the last (third) term in Eq. (A4), as the leading contribution coming from this term to $\varepsilon_{x,1}^{\mathrm{Slab}}(z \to \infty)$ is of the order z^{-4} . While this analysis has been performed for the single-occupied SDL case, it also applies to the general case where more than a SDL is occupied, as explained in Sec. II A 2.

- *Permanent address: Centro Atómico Bariloche and Instituto Balseiro, 8400 S. C. de Bariloche, Río Negro, Argentina.
- ¹J. Bardeen, Phys. Rev. **49**, 653 (1936).
- ²N. D. Lang, in *Solid State Physics*, edited by H. Eirenreich, F. Seitz, and D. Turnball (Academic, New York, 1973), Vol. 28, p. 225.
- ³N. D. Lang and W. Kohn, Phys. Rev. B **1**, 4555 (1970).
- ⁴R. M. Dreizler and E. K. U. Gross, *Density Functional Theory: An Approach to the Quantum Many-Body Problem* (Springer-Verlag, Heidelberg, 1990).
- ⁵For a recent review on electronic-surface calculations, see M. Nekovee and J. M. Pitarke, Comput. Phys. Commun. **137**, 123 (2001).
- ⁶C. O. Almbladh and U. von Barth, Phys. Rev. B **31**, 3231 (1985).
- ⁷O. Gunnarsson, M. Jonson, and B. I. Lundqvist, Phys. Rev. B **20**, 3136 (1979).
- ⁸ J. Tao, J. P. Perdew, V. N. Staroverov, and G. E. Scuseria, Phys. Rev. Lett. **91**, 146401 (2003).
- ⁹ A. Solomatin and V. Sahni, Phys. Lett. A **212**, 263 (1996); Phys. Rev. B **56**, 3655 (1997).
- ¹⁰ A. Solomatin and V. Sahni, Ann. Phys. **259**, 97 (1997).
- ¹¹F. Nastos, Ph. D. thesis, Queen's University, 2000.
- ¹²H. Luo, W. Hackbusch, H.-J. Flad, and D. Kolb, Phys. Rev. B 78, 035136 (2008).
- $^{13}\bar{n}$ is given by $\bar{n}=3/(4\pi r_s^3 a_0^3)$ with r_s being the dimensionless electron-density parameter defined as the radius of a sphere containing on average one electron and a_0 being the Bohr radius. A convenient length unit for the present system is the Fermi wavelength $\lambda_F = (32\pi^2/9)^{1/3} r_s a_0 \approx 3.274 r_s a_0$.
- ¹⁴J. B. Krieger, Y. Li, and G. J. Iafrate, Phys. Rev. A 46, 5453 (1992)
- ¹⁵T. Grabo, J. Kreibich, S. Kurth, and E. K. U. Gross, in *Strong Coulomb Interactions in Electronic Structure Calculations: Beyond the Local Density Approximation*, edited by V. I. Anisimov (Gordon and Breach, Amsterdam, 2000).
- ¹⁶This Hartree potential includes the contribution coming from the uniform positive background (proportional to n_+). Alternatively, this contribution could have been denoted separately as the "external potential."
- ¹⁷The dimensions of Eq. (7) are (length)⁻³, as corresponds to our 3D system. However, because of the slab geometry the number density here only depends on one spatial coordinate *z*.
- ¹⁸Due to the imposed translational invariance in the *x-y* plane, functional derivatives here are conveniently defined as $\delta f = \int [\delta f[g]/\delta g(z)] \delta g(z) dz$, where $\delta g(z)$ represents a uniform

- variation in the function $g(\mathbf{r})$ in the plane z. This is the origin of the factor A^{-1} in Eq. (8).
- ¹⁹F. A. Reboredo and C. R. Proetto, Phys. Rev. B **67**, 115325 (2003).
- ²⁰M. Abramowitz and I. A. Stegun, *Handbook of Mathematical Functions* (Dover, New York, 1964).
- ²¹S. Rigamonti, F. A. Reboredo, and C. R. Proetto, Phys. Rev. B 68, 235309 (2003).
- ²² J. Tao, J. Chem. Phys. **115**, 3519 (2001).
- ²³ J. Tao, M. Springborg, and J. P. Perdew, J. Chem. Phys. **119**, 6457 (2003).
- ²⁴As $(k_F^1)^2 = 2m_e(\varepsilon_F \varepsilon_1)/\hbar^2 = 2\pi d\bar{n}$, this limit $(\varepsilon_1 < \varepsilon_F < \varepsilon_2)$ can be achieved either for narrow slabs $(d \to 0)$ or in the low-density limit $\bar{n} \to 0$.
- ²⁵ Note that $\overline{z}^m = -d/2$ and $\overline{z}^{2m} > 0$. Thus, β_m is always negative as a sum of two negative terms and γ_m is always positive as a sum of two positive terms.
- ²⁶C. M. Horowitz, C. R. Proetto, and S. Rigamonti, Phys. Rev. Lett. **97**, 026802 (2006).
- ²⁷O. Gritsenko, R. van Leeuwen, E. van Lenthe, and E. J. Baerends, Phys. Rev. A **51**, 1944 (1995).
- ²⁸C. M. Horowitz, C. R. Proetto, and J. M. Pitarke (unpublished).
- ²⁹L. Pollack and J. P. Perdew, J. Phys.: Condens. Matter **12**, 1239 (2000).
- ³⁰L. A. Constantin, J. P. Perdew, and J. M. Pitarke, Phys. Rev. Lett. 101, 016406 (2008).
- ³¹L. A. Constantin, Phys. Rev. B **78**, 155106 (2008).
- ³²G. F. Giuliani and G. Vignale, *Quantum Theory of the Electron Liquid* (Cambridge University Press, Cambridge, 2005).
- ³³Z. Oian and V. Sahni, Int. J. Quantum Chem. **104**, 929 (2005).
- ³⁴The definition of W entering Eq. (23) of Ref. 10 is not the work function (as defined here) but the barrier height $(W^{SS} = W + \varepsilon_F)$ instead.
- ³⁵ W. Kohn and A. E. Mattsson, Phys. Rev. Lett. **81**, 3487 (1998).
- ³⁶C. M. Horowitz, C. R. Proetto, and J. M. Pitarke, Phys. Rev. B 78, 085126 (2008).
- ³⁷Most of the calculations presented here have been found to be well converged by locating the two infinite barriers at $8\lambda_F$ from each jellium edge. For the case of one single-occupied SDL, the two infinite barriers have been taken at $10\lambda_F$ from each jellium edge.
- ³⁸ A. Liebsch, *Electronic Excitations at Metal Surfaces* (Springer, New York, 1997).
- ³⁹ Wolfram Research, Inc., MATHEMATICA, Version 7.0, Champaign, IL, 2008.
- ⁴⁰ See, for instance, Eq. 12.2.6 on page 498 of Ref. 20.